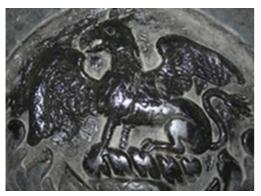




Kings Lynn History Festival St Nicholas' Chapel Bizarre Beasts

Why not create your own mischievious mask or crazy creature? You could try mixing up several different animals.

Look at the bizarre beasts in St Nicholas' Chapel to inspire you.







Mischieivous mask:

You will need:

- Paper plate or piece of card
- Pencil
- Colouring pencils, crayons or pens
- Scissors 1/1
- Elastic, string or ribbon
- Glue stick and craft materials optional

How to make:

- 1. In pencil, draw your mask outline on a paper plate or piece of card.
- 2. With the help of a grown up work out where to draw two holes for your eyes then carefully cut these out.
- 3. Complete the design and decorate using pencils, crayons, pens or craft materials.
- 4. Ask a grown up to help you put two small holes in the sides of your mask and add the elastic, string or ribbon to hold your mask on.

Watch out for this sign in - it means adult help is needed for this step

Tweet us with an image of your creations today: @TheCCT #AdventuresInChurches





Kings Lynn History Festival St Niches Lunt Bizarre Beasts St Nicholas' Chapel


Crazy creature:

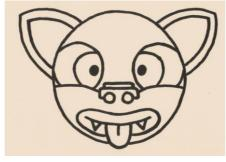
You will need:

- Paper or card
- Pencil
- Colouring pencils, crayons or pens
- Scissors h
- String and straw optional h
- Glue, tape and craft materials optional

How to make:

- 1. In pencil, design your crazy creature on a piece of paper.
- 2. Add colour using pencils, crayons, pens or craft materials.
- 3. Stick your design onto card (part of a cereal box will do) and carefully cut it out. in
- 4. To make your crazy creature into a puppet, tape two separate pieces of string to the back and knot the ends onto a straw. In







See what else you can discover!

Online tour of St Nicholas' Chapel